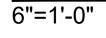
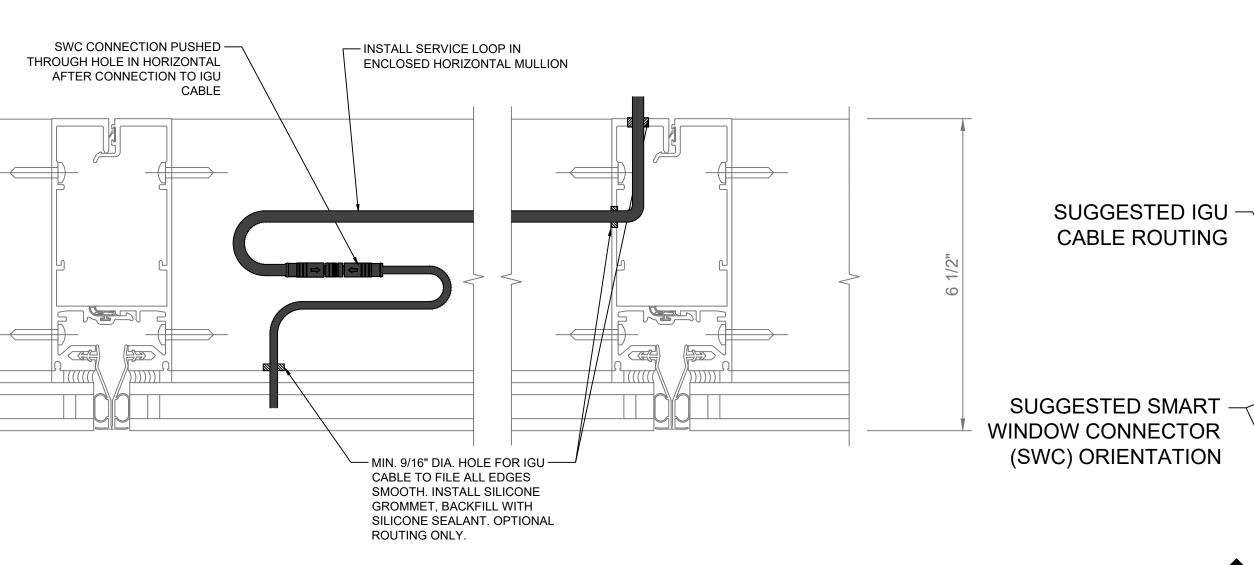


4 - TYPICAL JAMB DETAIL



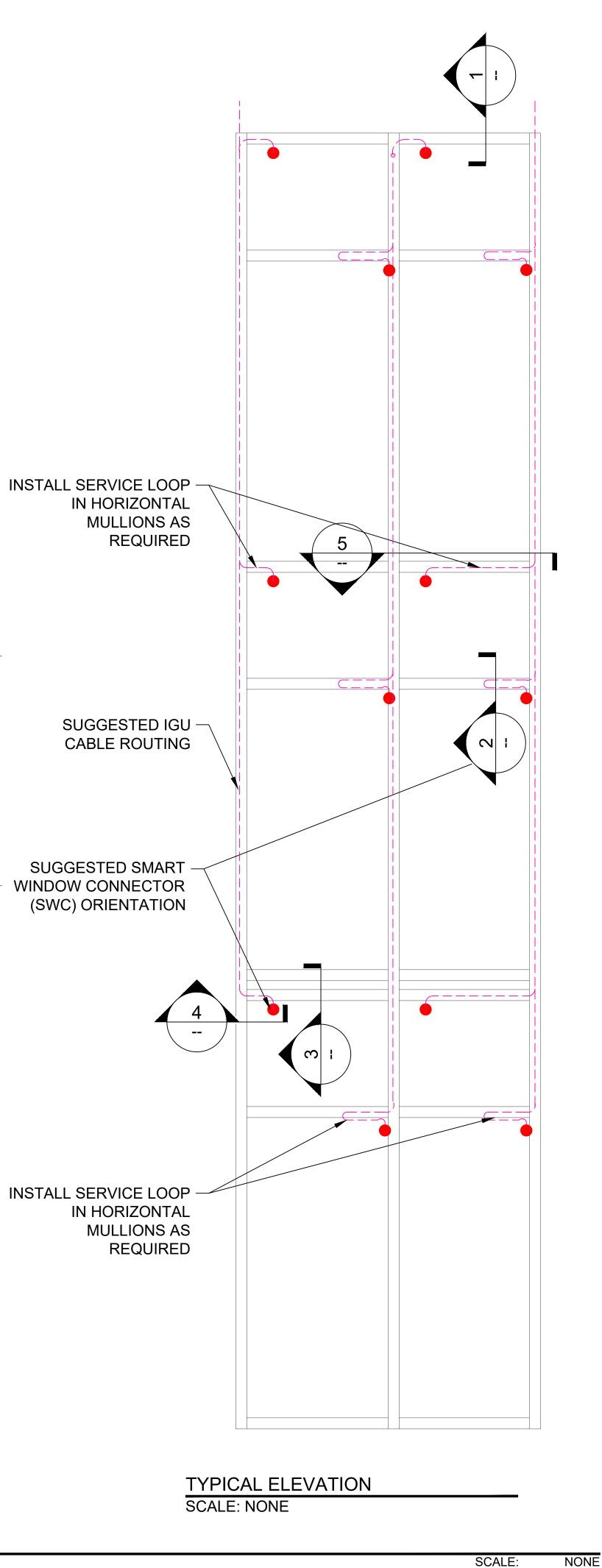


5 - TYPICAL VERTICAL DETAIL 6"=1'-0"

NOTES:

- INSTALLER TO PROVIDE GROMMETS AT ALL FRAME PENETRATIONS WHERE POSSIBLE TO AVOID CABLE DAMAGE.
- INSTALLER TO LABEL IGU CABLES 2. WITH IGU NAME TO WHICH IT IS CONNECTED.
- WHEN GLAZING POCKET CANNOT 3 ACCOMMODATE IGU CONNECTOR, INCORPORATE SERVICE LOOP INTO IGU CABLING. MAKE CONNECTION TO SWC AS YOU ARE GLAZING AND PUSH CONNECTOR THROUGH HOLE AND INTO MULLION.
- WHEN ROUTING CABLE TO SILL TAKE NOTE TO AVOID WEEPS AND SETTING BLOCKS.

INSTALL SERVICE LOOP IN HORIZONTAL MULLIONS AS REQUIRED



View®	
VIEW, INC.® 195 SOUTH MILPITAS BLVD MILPITAS, CA 95035 v. 408/263.9200 www.viewglass.com	•
REVISIONS NO. DESCRIPTION DATE 01 PRELIMINARY 00-00-16	
NO. DESCRIPTION DATE	
NO. DESCRIPTION DATE	
NO. DESCRIPTION DATE 01 PRELIMINARY 00-00-16	
NO. DESCRIPTION DATE 01 PRELIMINARY 00-00-16 01 PRELIMINARY 00-00-16 01 0 0 01 0 0 01 0 0 01 0 0 01 0 0 01 0 0 01 0 0 01 0 0 01 0 0 01 0 0 01 0 0 01 0 0 01 0 0 01 0 0 01 0 0 01 0 0 01 0 0 02 0 0 03 0 0 03 0 0 04 0 0 05 0 0 05 0 0 07 0 0 07 0 0 <td></td>	
NO. DESCRIPTION DATE 01 PRELIMINARY 00-00-16 01 D 00-00-16 01 D 00-00-16 01 D 00-00-16 01 D D DATE ISSUED: 09/30/2020 REVIEWED BY: ## / ## DRAWN BY: HK-KCS DESIGNED BY: ## VIEW PROJECT NUMBER REVISION © 2016 VIEW INC SHEET TITLE KAWNEER UT2500 CURTAIN WALL INTEGRATION	